- PAST WF-SYNCHROTRONS
   WF SYNCHROTRON TODAY
- ORIGINS, PRINCIPLE

## A BRIEF INTRODUCTION

# WEAK FOCUSING SYNCHROTRON

## Bibliography

A. Sessler, E. Wilson, Engines of Discovery, World Scientific (2007)
M.S.~Livingston, The Development of High-Energy Accelerators, Dover Pub. Inc., NY (1966).
CERN Accelerator School archives
JACoW http://www.jacow.org/
Joint Universities Accelerator School lectures


http://www.esi-archamps.eu/Thematic-Schools/Discover-JUAS

USPAS archives


National Lab sites, US, EU
CERN documentation web sites
BNL's Flickr photo gallery
Wikipedia
G.~Leleux, Circular accelerators, INSTN lectures, SATURNE Laboratory, CEA Saclay (Juin 1978).



## Today, rather



## Yesterday...



#### Circular accelerator landscape, when longitudinal phase-stability was invented

#### Cyclotron

PSI, 590 MeV, not far from the ~1 GeV limit of this beam guiding technology. However: high power!



Constant magnetic field Gap RF voltage, constant frequency

Betatron Largest, late 1940s: 300 MeV (first one, and Kerst, in foreground)



Pulsed magnetic field Non-resonant (induction) acceleration

#### Synchro-cyclotron

CERN's 600 MeV, close to ~1 GeV limit of this cyclotron-type guiding technology. Closed 1990



Constant magnetic field Gap RF voltage, modulated frequency

None of these technologies has disappeared: cyclotrons, betatrons, synchrocyclotrons, are still fabricated, but that's not for high energy applications.

## Genesis

- Cyclotrons and betatrons appeared limited in energy by size of dipole magnet.
- At highest B, increase E meant increase Bx2πR in proportion, whereas unfortunately magnet volume goes like R<sup>3</sup>.
- Largest cyclotron was already equivalent volume of metal of a battleship... Doubling the energy meant a battleship fleet...[1]
- An idea which was in the air, instead: a thin ring of magnets based on a fixed-radius orbit as in the betatron

and pulse B to follow E increase  $\rightarrow$  acceleration is cycled

- If a separate oscillating voltage gap is arranged at some location(s) in the ring (at the manner of the cyclotron volatge gap), it avoids the central yoke of the betatron.
- The energy gain per turn can be moderate, unlike cyclotron which needs high V to avoid isochronism, and as in the betatron.

It just means hundreds of thousands of turns... not a problem! ~1GeV / 10kV ~ 10<sup>5</sup> turns  $\rightarrow$  10<sup>5</sup> C / c ~3×10<sup>6</sup> / 3×10<sup>8</sup> ~ tens of ms

- Focusing inherits directly from proven betatron or cyclotron technique, 0<n=-R/BdB/dR<1 in all bendig magnets, "weak focusing" in nowaday's jargon
- Oliphant, Memo to UK DAE, 1943: "Particles should be constrained to move in a circle of constant radius thus enabling the use of an annular ring of magnetic field ... which would be varied in such a way that the radius of curvature remains constant as the particles gain energy through successive accelerations by an alternating electric field applied between coaxial hollow electrodes."

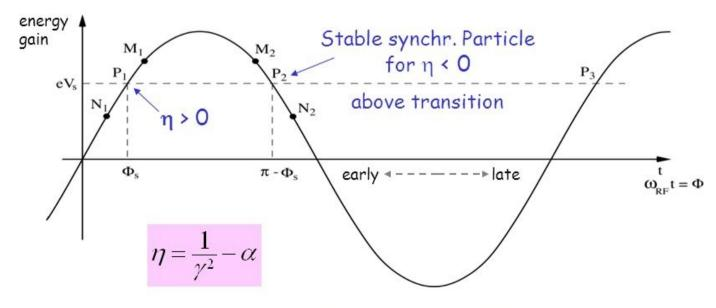
[1] A Sessler, E. Wilson

#### 1994-Veksler; 1945-McMillan: discovery of the phase stability. That makes it possible!

#### Phase Stability in a Synchrotron

From the definition of  $\eta$  it is clear that an increase in momentum gives

- below transition (n > 0) a higher revolution frequency (increase in velocity dominates) while
- above transition ( $\eta < 0$ ) a lower revolution frequency ( $v \approx c$  and longer path) where the momentum compaction (generally > 0) dominates.



1947: First observation of synchrotron light (SR), not fully understood (spectrum etc.) - Julian Schwinger would develop a full theory of SR in a circular accelerator




Vaccum chamber of GE synchrotron [Re




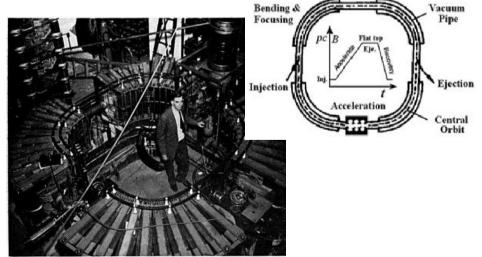
70 MeV synchrtron, GE





**Fig. 4:** The world's first synchrotron, installed at Malvern. The extra cooling system and RF feed to the resonator may be clearly seen.





The first "racetrack" sybnchrotron with straight sections, 300 MeV electron, University of Michigan, 1949.

### **RACE FOR HIGH ENERGIES**

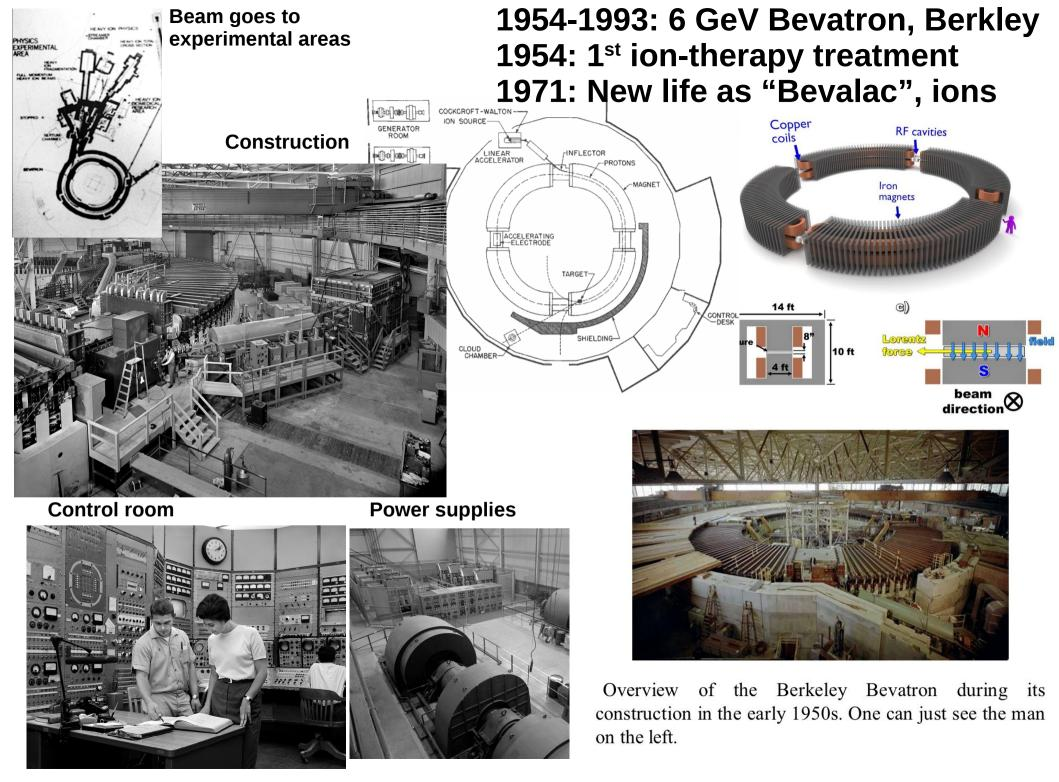
### Cosmotron (1952-1966) - The first >1 GeV ring, proton

April 1948, the Atomic Energy Commission approves a plan for a proton synchrotron to be built at Brookhaven.

**Reached its full design energy of 3.3 GeV in 1953.** 

The first synchrotron to provide an external beam of particles for experimentation outside the accelerator.





# In spite of the discovery of "strong focusing", in 1952

- meaning much smaller magnets,
- weak focusing remained the preferred choice of the cautious,
- and the Cosmotron was followed by:

ZGS at Argonne,

Synchrophasatron in Dubna,

**Saturne in France** 

and Nimrod in the UK.





Figure 1. Vue générale de Saturne.

## SATURNE 1, Saclay (1958-1970) 3 GeV

Plans for polarized proton at SATURNE 1 motivated Froissart-Stora theory on the effect of depolarizing resonances.






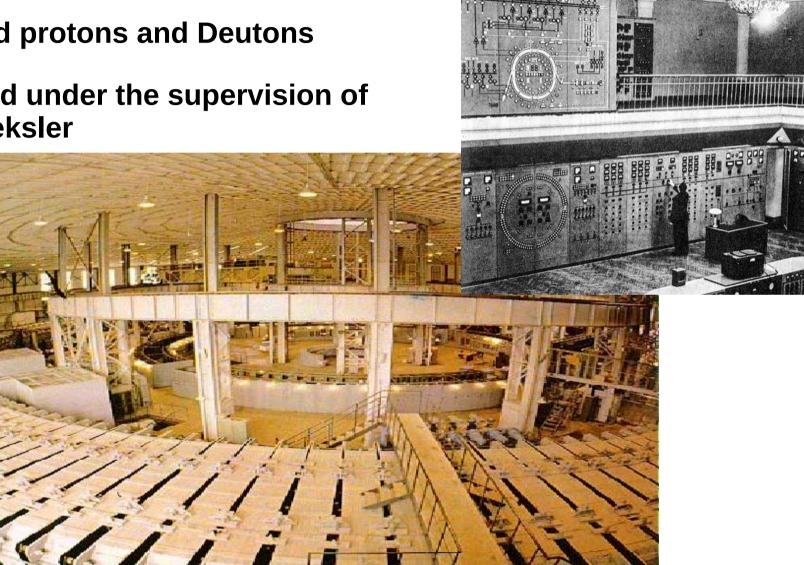
Figure 1. Vue générale de Saturne.

 $Q_1, Q_2, Q_3, Q_4 = Quadrants de l'aimant. n = Section droite nord contenant l'inflecteur d'injection. e = Section droite est contenant les électrodes de détection du faisceau. s = Section droite sud dans laquelle seront montés les dispositifs d'éjection du faisceau. o = Section droite ouest contenant la cavité HF d'accélération. J = Générateur électrostatique d'injection. g<sub>1</sub> à g<sub>4</sub> = Quatre des douze groupes de pompage de la chambre à vide. r<sub>1</sub> à r<sub>4</sub> = Références matérialisant les centres des quatre quadrants. Ces références et une référence centrale ont servi à mettre les blocs de l'aimant en position. Deux compas de mesure c<sub>2</sub> et c<sub>4</sub> sont encore en place. M = Différentes parties du mur de protection.$ 

#### The 10 GeV Synchrophasotron (1957-2003) JINR, Dubna

**Accelerated protons and Deutons** 

**Constructed under the supervision of Vladimir Veksler** 



# THE FALL

...was essentially a matter of dipole magnet aperture:

- the Cosmotron aperture was 1.2 by 0.22 m

which had great consequences anyway - as the photos show,

- given  $B_x$ gap =  $\mu$ NI, larger gap means larger NI  $\rightarrow$  great I, big coils, big yokes, big vacuum chambers, big pumps...

and – finally ! resulted from the application of "strong focusing" discovered in 1952.

# WEAK FOCUSING SYNCHROTRONS NOWADAYS

## **Medical application essentially**

A technically cool (dipole is easy, just 1 type of magnet x 4),

and cost-friendly,

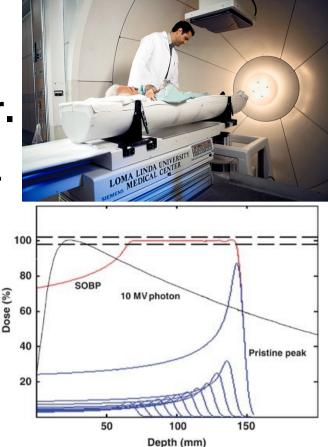
way to get proton beams in the cancer-therapy range of energy  $\rightarrow$  up to 250MeV for 35 cm Bragg peak penetration in water.



vacuum tube

#### The Proton Treatment Center at Loma Linda University Medical Center.

The first hospital-based proton facility. Construction 1988-1990. 1 of ~40 proton centers worldwide



Stationary Beam: The Gantries: Has two branches: Resembling giant ferris wheels can rotate around Eve Tumors the patient and direct the proton beam to a precise ·Head and Neck point. Each gantry weights about 90 tons and Tumors stands 3 stories tall. It supports the bending and focusing magnets to direct the beam. The Injector: Protons are stripped out Steelof the reinforced nucleus of concrete walls hydrogen are up to 15 atoms and feet thick sent to the accelerator. Synchrotron: (Accelerator) A ring of magnets, 20 Beam Transport System: ft, in diameter. through which Carries the beam from the accelerator to one of four treatment rooms. This system consists of several bending protons and focusing magnets which guide the beam around circulate in a

corners and focus it to the desired location

#### **Facility Layout**

